The Aging of the HIV Epidemic in Washington, D.C.: 2013 to 2017

New HIV Infections in Older Adults

&

Number of Older Adults Living with HIV

&

Trends in Cause of Death Among People Living with HIV

Prepared by:

Sydney E Bornstein and

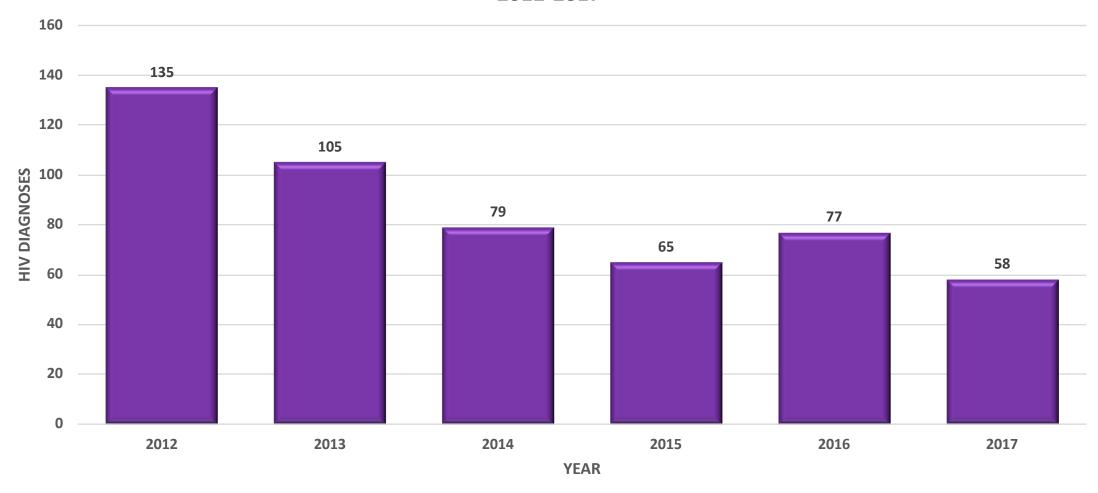
Stephen Karpiak PhD

National Resource Center on HIV and Aging at GMHC

All data derived from DC Health HAHTA Annual Reports



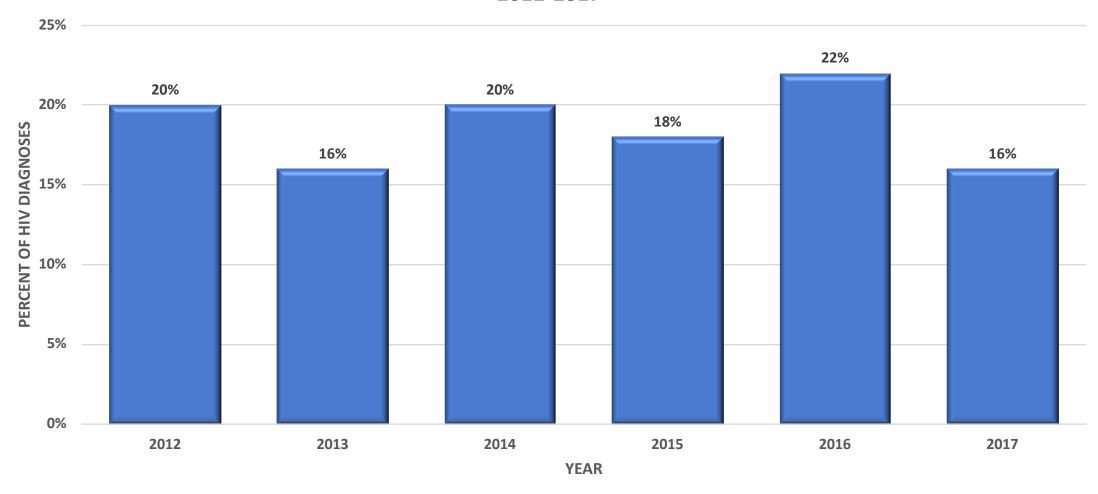
NUMBER OF HIV DIAGNOSES AMONG THOSE AGE 50 AND OLDER IN WASHINGTON, D.C. 2012-2017



Source: DC Health. HAHTA Annual Reports



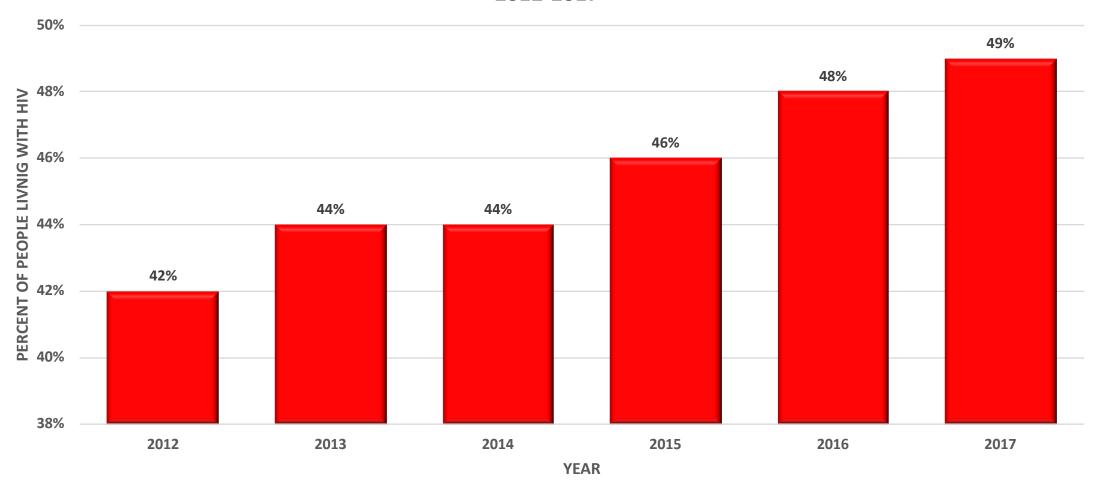
PERCETAGE OF PEOPLE DIAGNOSED WITH HIV IN WASHINGTON, D.C. AGE 50 AND OVER 2012-2017



Source: DC Health. HAHTA Annual Reports



PERCETAGE OF PEOPLE LIVING WITH HIV AGE 50 AND OLDER IN WASHINGTON, D.C. 2012-2017



Source: DC Health. HAHTA Annual Reports



PERCENTAGE OF DEATHS ATTRIBUTED TO HIV AND NON-HIV CAUSES AMONG PERSONS DIAGNOSED WITH HIV IN WASHINGTON, D.C., 2008-2017

